

### **INTERACTIVE TRAINERS - DIRECT DRIVE**

# **JUSTO**



0211001



FLEX FEET

Included with different stiffness: rigid and medium.

Improve the effectiveness of your workouts and improve feeling by replicating the side-to-side movement experienced while

riding outdoors

#### APP INCLUDED



12 MONTHS **COMPATIBLE APPS** 

















#### OPEN SIZE

(I x W x H) 570 x 720 x 520 mm / 22,44" x 28,35" x 20,47

### CLOSED

(I x W x H) 570 x 195 x 520 mm / 22,44" x 7,682" x 20,47"

### WEIGHT

17 kg / 37,48 lbs

### **INTERACTIVE TRAINERS - DIRECT DRIVE DIRETO XR-T**

0171013



APP INCLUDED



12 MONTHS

**COMPATIBLE APPS** 

















(L x W x H) 650 x 830 x 560 mm / 25,60" x 32,70" x 22,04"

### CLOSED

(LxWxH) 650 x 300 x 560 mm / 25,60" x 11,82" x 22,04"

### WEIGHT

15 Kg / 33,07 lbs

### **INTERACTIVE TRAINERS - DIRECT DRIVE**

# SUITO-T







with all apps and devices via ANT+™ and Bluetooth®





### ALSO AVAILABLE\* FOR

Thru-axle 10x135-12x135 mm Specialized SCS 12x135 mm Boost 12x148 mm Super Boost 12x157 mm \*available on www.shopelite-it.com

### CASSETTE COMPATIBILITY (freehub included)

Shimano®/SRAM 9/10/11 speed Shimano® 12 speed road SRAM SX 12 speed SRAM NX 12 speed

### OTHER FREEHUBS\* Shimano® Micro Spline

Campagnolo SRAM XD/XDR \*available on www.shopelite-it.com


MAX SLOPE

±2,5%

ACCURACY



Simulates up to 15% gradients





12 MONTHS COMPATIBLE APPS

APP INCLUDED



















(LxWxH) 560 x 560 x 495 mm / 22,04" x 22,04" x 19,50"

CLOSED

(LxWxH) 560 x 150 x 495 mm / 22,04" x 5,90" x 19,50"

### WEIGHT

14,5 Kg / 31,97 lbs

### **INTERACTIVE TRAINERS - WHEEL ON**

# TU0

0192003



#### APP INCLUDED



**COMPATIBLE APPS** 



















(L x W x H) 680 x 690 x 410 mm / 22,80" x 27,16" x 16,14"

CLOSED

(L x W x H) 430 x 315 x 560 mm / 17,00" x 12,40" x 22,04"

#### WEIGHT

10,3 kg / 22,70 lbs

### **SMART TRAINERS - DIRECT DRIVE**

## **TURNO**





APP INCLUDED



12 MONTHS COMPATIBLE APPS

















(L x W x H) 560 x 660 x 520 mm / 22,04" x 26,00" x 20,47"

CLOSED

(L x W x H) 700 x 380 x 300 mm / 27,56" x 14,50" x 11,82"

#### WEIGHT

17 kg / 37.48 lbs

### **SMART TRAINERS - WHEEL ON**

# **QUBO POWER MAG SMART B+**

0121001



APP INCLUDED



COMPATIBLE APPS

















CLOSED (L x W x H) 550 x 570 x 300 mm / 21,65" x 22,44" x 11,82

WEIGHT

8,7 kg / 19,18 lbs

### **CLASSIC TRAINERS - WHEEL ON**

# **QUBO FLUID**

#### FLUID TECHNOLOGY

Progressive resistance that increases with speed

#### **ELASTOGEL ROLLER**

Improved tyre grip, reduced wear

#### COMPATIBLE WITH



APP INCLUDED





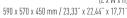












CLOSED

### (LxWxH)

(L x W x H)

550 x 570 x 300 mm / 21,65" x 22,44" x 11,82"

#### WEIGHT

9,6 kg / 21,16 lbs

### **CLASSIC TRAINERS - WHEEL ON**

# **NOVO FORCE**

N121NNA

### MAGNETIC RESISTANCE

8 resistance levels



### APP INCLUDED



1 MONTH COMPATIBLE APPS



**OPEN SIZE**[L x W x H]
570 x 700 x 410 mm / 22,44" x 5,90" x 19,68"

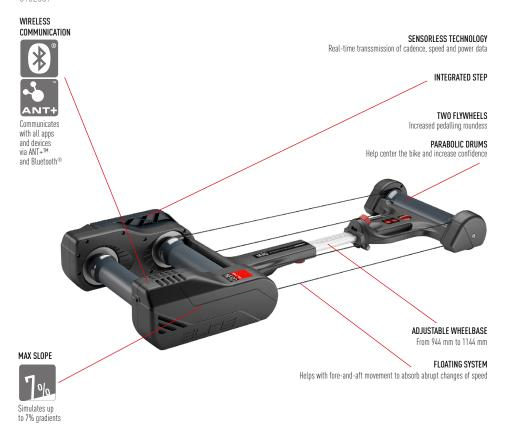
CLOSED [L x W x H] 570 x 320 x 500 mm / 22,44" x 12,60" x 19,68"

**WEIGHT** 8 kg / 17,64 lbs

# **INTERACTIVE ROLLER**

**NERO** 

0187001



APP INCLUDED



12 MONTHS **COMPATIBLE APPS** 















OPEN SIZE

(L x W x H) 630 x 1400 x 204 mm / 24,80" x 55,11" x 8,03"

CLOSED

(L x W x H) 630 x 470 x 304 mm / 24,80" x 18,50" x 11,97"

WEIGHT

18 Ka / 39.68 lbs

# CLASSIC ROLLER QUICK MOTION

N167NC

#### MAGNETIC RESISTANCE

3 resistance levels



APP INCLUDED





OPEN SIZE

(L x W x H) 520 x 1400 x 160 mm / 24,80" x 55,11" x 8,03"

CLOSED (L x W x H) 520 x 450 x 300 mm / 24,80" x 18,50" x 11,97"

.....

**WEIGHT** 11,5 kg / 25,35 lbs

# CLASSIC ROLLER ARION MAG

0100550

MAGNETIC RESISTANCE

3 levels of resistance

### LIGHTWEIGHT DESIGN

Portable and easy to carry it with you





APP INCLUDED





OPEN SIZE

500 x 1400 x 130 mm / 20,47" x 55,11" x 6,30"

CLOSED

(L x W x H) 530 x 730 x 250 mm / 20.47" x 17.22" x 11.82"

WEIGHT

7.8 kg / 17.20 lbs

### **CLASSIC ROLLER ARION**

0100501

### LIGHTWEIGHT DESIGN

Portable and easy to carry it with you



APP INCLUDED



**COMPATIBLE APPS** 

















OPEN SIZE

(LxWxH)

500 x 1400 x 130 mm / 20.47" x 55.11" x 6.30"

CLOSED (L x W x H)

530 x 730 x 250 mm / 20,47" x 17,22" x 11,82"

WEIGHT

7,8 kg / 17,20 lbs

	JUSTO	DIRETO XR-T	SUITO-T	TU0	TURNO	QUBO POWER MAG SMART B+	QUBO FLUID	NOVO FORCE	NERO	QUICK MOTION	ARION MAG	ARION
Electronically managed magnetic resistance	₹ /		∞ ✓	₽ /	2	3 ≩	8	×	¥ /	8	- AR	AR.
Magnetic resistance						1		1		1	1	
Fluid resistance					1		1					
Resistance adjusted directly on roller resistance unit										1	1	
Resistance adjusted by command lever						1		1				
Resistance levels						8		8		3	3	
Elastogel roller				30 mm		30 mm	45 mm	30 mm				
Antistatic polypropylene parabolic roller									1	1	1	1
Direct transmission	1	1	1		1							
Integrated power meter	1	1										
Compatible with Misuro B+ sensor					Included		1	1		1	1	1
Sensorless cadence	1	1	1	1	1	1			1			
Flywheel moment of inertia (Kgmm²)	19930	19930	12885	6200	19000	3680	3090	2790	13200	4261	4245	1300
Power supply required	1	1	1	1					1			
Quick release Ø 5mm	1	1	1	1	1	1	1	1				
Compatibility with thru-axle adapter 142x12 mm	1	1	1	1	1	1020008	1020008	1020008	1020008			
10x135 - 12x135 Adapter	1014306	1014306	1014306	1	1014043	1020008	1020008	1020008	1020008			
12x142 Adapter	1	1	1	1	1	1020008	1020008	1020008	1020008			
12x148 Adapter	1014303	1014303	1014303	1	1014303	1020008	1020008	1020008	1020008			
12x157 Adapter	1014346	1014346	1014346		1014346							
Campagnolo 9/10/11 speed compatible freehub	1014233	1014233	1014233		1014233							
SRAM XD/XDR 12 speed compatible freehub	1014279	1014279	1014279		1014279							
Microspline Shimano MTB 12 speed compatible freehub	1014315	1014315	1014315		1014315							
Compatibility with Rizer	1	1	1	1								

